
8 Port Nway Fast Ethernet Switch

User's Manual



FCC Warning

This device has been tested and found to comply with limits for a Class A digital device, pursuant to Part 15 of the FCC Rules. These limits are designed to provide reasonable protection against harmful interference when the equipment is operated in a commercial environment. This equipment generates, uses and radiates radio frequency energy and, if not installed and used in accordance with the user's manual, may cause interference in which case user will be required to correct the interference at his own expense.

CE Mark Warning

This is a Class A product. In a domestic environment, this product may cause radio interference in which case the user may be required to take adequate measures.

Table Of Contents

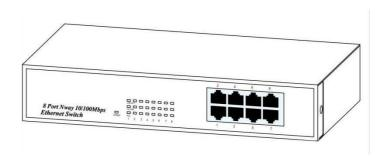
Chapter 1	. 1
Introduction	. 1
Key Features	2
Chapter 2	
Package Contents	
Chapter 3	
Front Panel Layout	
. 8 RJ-45 10/100Mbps Switch Ports	
. Uplink Port	
. LED Indicators of 8 Port 10/100Mbps Switch	5
. LED Definitions	6
Power LED	
FDX LED	
10/100M LED	
LINK/ACT LED	6
Chapter 4	. 7
Installation	. 7
. To connect the Switch to PCs, servers, and other	
network devices	7
. To connect the Switch to a Switch or a Hub	
Chapter 5	. 8
Technical Specifications	
	_

8 Ports Nway VLAN Per Port Fast Ethernet Switch

Introduction

The Switch provides 8 10/100Mbps ports and supports VLAN Per Port function. The Switch was designed for easy installation and high performance in an environment where traffic on the network and the number of user increase continuously.

The compact rigid desktop size was specifically designed for ROBO (Remote Office & Branch Office) and small to large workgroups. The Switch can be installed where space is limited; moreover it provides smooth network migration and easy upgrade to network capacity.



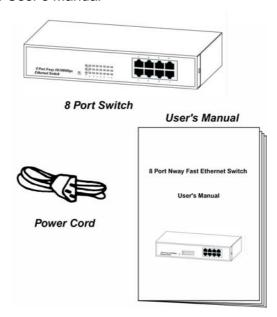
Key Features

- 8 Port 10/100BASE T/TX Nway (Auto-negotiation) Switch with RJ-45 connectors
- Desktop size with compact rigid design
- Auto-detect of Full/Half-duplex modes in all ports
- Dedicated Full-duplex 200Mbps bandwidth on each port
- Broadcast storm control
- Store & Forward switching methods
- IEEE 802.3x flow control for Full-duplex
- Non-blocking & Non-head-of-line blocking full wire speed forwarding
- Auto-learning of networking configurations
- Support up to 8 groups port-based VLAN
- Status LEDs: Power, 10/100M, Link/Activity And Full/Half-duplex
- Smart plug & play

Package Contents

Before you start to install the Switch, please verify your package that contains the following items:

- One Fast Ethernet Switch
- One Power Cord
- One User's Manual



Note: If any of these items is found missing or damaged, please contact your local supplier for replacement.

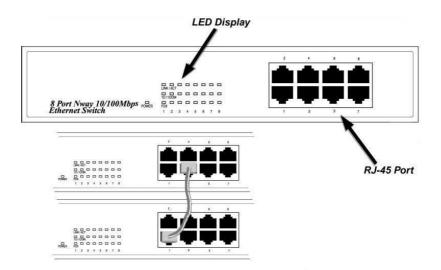
Front Panel Layout

. 8 RJ-45 10/100Mbps Switch Ports

There are 1~8 RJ-45 connectors on the front panel for connecting to servers, workstation or other devices. The Switch provides 8 10/100Mbps switching ports that could sense the 10/100M speed and negotiate Full/Half-duplex mode automatically. These switching ports allow users connect the Switch to 10BASE-T and 100BASE-TX devices.

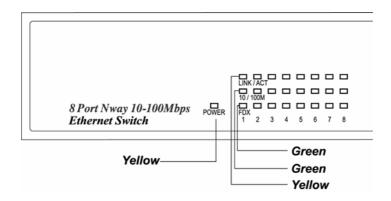
. Uplink

Uplink port shared with the any port for expanding to another Hub or Switch. The Uplink port and any port share the same port & function.



. LED Indicators of 8 Port 10/100Mbps Switch

LED	Color	Status	Description	No. Of LED
Power	Yellow	On	Power on	1
FDX	Green	On	Full-duplex	8 (1~8)
		Off	Half-duplex	8 (1~8)
		Flashing	Partial collision	8 (1~8)
			occurs	
10/100M	Green	On	Port is on the	8 (1~8)
			100M status	
		Off	Port is on the	8 (1~8)
			10M status	
LINK/ACT.	Yellow	On	10/100Mbps port	8 (1~8)
			for connection	
		Flashing	10/100Mbps for	8 (1~8)
			data activating	



. LED Definitions

Power LED

On The unit is powered on and ready for use.

Off The unit is powered off.

FDX LED

On The port is operating at Full-duplex.

Off The port is operating at Half-duplex without any data being transmitted or

received.

Flashing Collisions occurred and the port is

operating at Half-duplex mode.

10/100M LED

On The port is on the 100Mbps status.
Off The port is on the 10Mbps status.

LINK/ACT LED

On The port is ready for 10/100Mbps

connection.

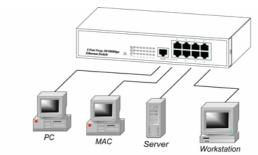
Flashing The data is transmitted or received on the

port.

Installation

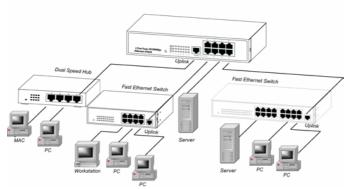
. To connect the Switch to PCs, servers, and other network devices

Use straight-through twisted-pair cable (Cat. 5) to connect the Switch to PCs, servers and other network devices. Networks can be built as figure shown.



. To connect the Switch to a Switch or a Hub

Use straight-through twisted pair cable to connect the Switch to another Switch or Hub on uplink port. If you connect the Switches on port 1 to port 8, the cable should be changed to crossover cable.

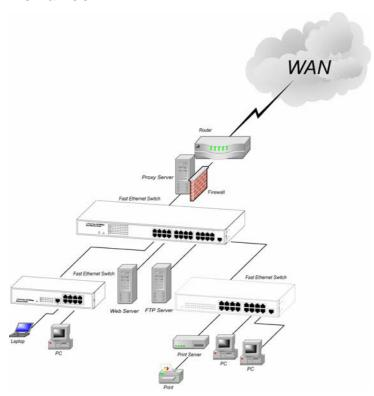


- 7 -

Technical Specifications

- 1. Standards Compliance
 - IEEE 802.3 10BASE-T; IEEE 802.3u 100BASE-TX
- 2. Number Of Ports
 - 8 integrated ports (10/100Mbps Nway port)
- 3. Expansion Interface
 - 1 uplink port
- 4. Fully Flow Control Supported
 - Half-duplex mode: Backpressure
 - Full-duplex mode: IEEE 802.3x
- 5. Network Transmission Media
 - 10BASE-T Cat. 3, 4, 5 UTP/STP
 - 100BASE-TX Cat. 5 UTP/STP
- 6. Network Status Monitoring LEDs
 - Per port: LINK/ACT, 10/100M, FDX
 - System: POWER
- 7. Buffer Memory
 - RAM: 1Mbits per device
 - RAM buffer dynamically allocated for each port
- 8. Filter/Forward Rate
 - Packet Filtering/ Forwarding Rates
 - 100Mbps port 148,800pps
 - 10Mbps port 14,880pps
- 9. MAC Address
 - Up to 4K per device
- 10. Power
 - AC input (100~240V/AC, 50~60Hz) UL Safety
- 11. Power Consumption
- 6 Watts (Max)
- 12. Operating Temperature
 - -0 ~60
- 13. Store Temperature

- -20 ~ 90
- 14. Humidity
- 10% ~90% RH (Non-condensing)
- 15. Dimension (L × W × H) 228mm × 123mm × 44mm
- 16. Weight
 - 0.93Kg
- 17. Safety & EMI Certificates
 - CE & FCC-A



DOC-UMWD080T001